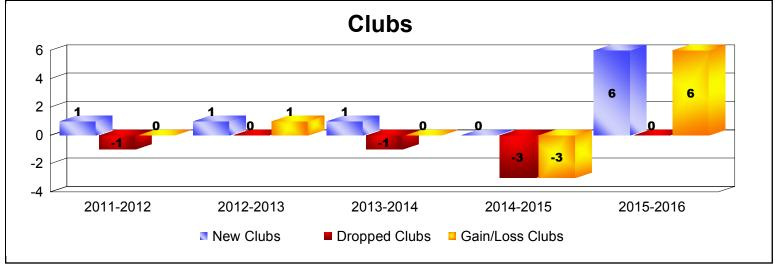
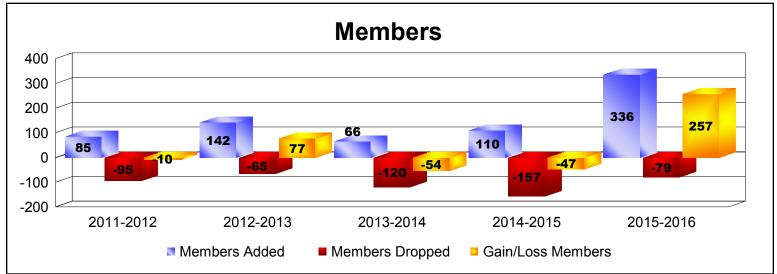
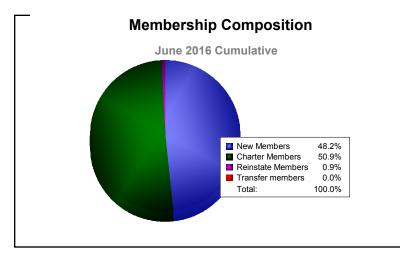
District D 3

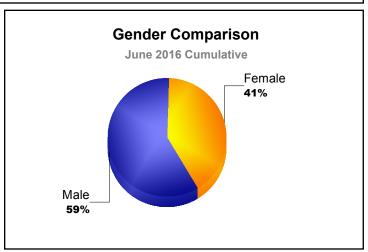
As of June 2016 Cumulative

Year	New Clubs	Dropped Clubs	Gain/ Loss Clubs	New Members	Charter Members	Reinstate Members	Transfer Members	Total Member Added	Total Members Dropped	Gain/ Loss Members
2011-2012	1	-1	0	60	22	3	0	85	-95	-10
2012-2013	1	0	1	114	27	0	1	142	-65	77
2013-2014	1	-1	0	46	20	0	0	66	-120	-54
2014-2015	0	-3	-3	69	16	23	2	110	-157	-47
2015-2016	6	0	6	162	171	3	0	336	-79	257
Average	2	-1	1	90	51	6	1	148	-103	45









MBR0065 Page 1 of 1 9/15/2016 10:46:35AM